

December 12, 2022

	Crypto Leaderboard									
Rank	Name	Ticker	Price	24h	7d	30d	24h Vol \$m	MC \$m	1-Year Chart	
1	Bitcoin	BTC	\$17,035	-1%	-1%	1%	21,448	327,565	~~~~	
2	Ethereum	ETH	\$1,252	-2%	-2%	0%	4,760	151,008	m	
3	Tether	USDT	\$1.00	0%	0%	0%	37,551	65,731		
4	BNB	BNB	\$276	-5%	-6%	-2%	437	45,077	man	
5	USD Coin	USDC	\$1.00	0%	0%	0%	1,981	42,853	~~~~~~	
6	Binance	BUSD	\$1.00	0%	0%	0%	6,921	22,110	~~~~~~~~	
7	Ripple	XRP	\$0.38	-3%	-4%	3%	911	18,974	~~~~~~~~~~~~~~~~~~~~~~~~~~~~~~~~~~~~~~	
8	Dogecoin	DOGE	\$0.09	-8%	-15%	1%	1,025	12,208	~~~~~~~~~~~~~~~~~~~~~~~~~~~~~~~~~~~~~~	
9	Cardano	ADA	\$0.31	-2%	-6%	-10%	193	10,716	~~~~~	
10	Polygon	MATIC	\$0.89	-2%	-4%	-6%	273	7,926	~~~~	

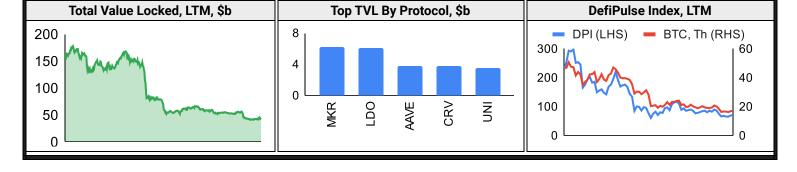
Top & Bottom Performers - Top 100 Tokens

24h		7 Day	s	30 [Days	90 🛭	ays	365	Days
KAVA	8%	STX	19%	TWT	66%	TWT	135%	TWT	213%
TON	6%	OKT	16%	GMX	58%	DOGE	49%	LEO	2%
BSV	5%	FXS	16%	APE	48%	OKB	36%	CDAI	1%
GMX	3%	TON	16%	DASH	42%	HT	36%	GUSD	1%
APT	-8%	APT	-15%	XRD	-25%	LUNC	-53%	GRT	-90%
FLOW	-8%	BTSE	-17%	XCN	-27%	SOL	-60%	SOL	-92%
CHZ	-9%	FLOW	-17%	CHZ	-36%	NEAR	-64%	AXS	-93%
TWT	-9%	CHZ	-18%	BTSE	-39%	ETHW	-88%	LUNC	-100%

Category Performance

Category	7d	30d	90d	180d	365d	Ecosystem	7d	30d	90d	180d	365d
Privacy	-2%	12%	-20%	-18%	-71%	BSC	-3%	9%	-12%	3%	-58%
Currency	-1%	8%	-12%	-6%	-68%	Polygon	-5%	5%	-17%	-4%	-66%
Other DeFi	-3%	5%	-24%	13%	-73%	Polkadot	-4%	5%	-21%	-21%	-78%
Scaling	-4%	0%	-27%	5%	-78%	Gnosis Chain	-6%	2%	-28%	-22%	-82%
Meme	-8%	-1%	6%	25%	-66%	Avalanche	-5%	1%	-26%	-14%	-75%
Smart Contract	-5%	-1%	-34%	-31%	-77%	Cosmos	-1%	1%	-16%	-12%	-77%
IoT/Data/Comp.	-1%	-1%	-27%	-28%	-76%	Tron	-1%	-2%	-12%	-19%	-63%
DEX	-6%	-2%	-26%	-22%	-81%	Solana	-9%	-6%	-47%	-50%	-88%
CEXs	-2%	-4%	-17%	-15%	-51%	70%			1-Year E	BTC Domin	ance
Gaming/Entertaiı	-7%	-4%	-38%	-35%	-86%	50%	~				
Lending	-9%	-12%	-42%	-22%	-80%	30%					

DeFi

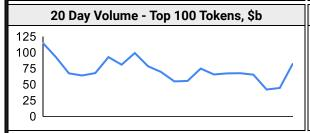




December 12, 2022

Trading Volume

Aggrega	ate Volume	es by Pro	oduct, \$b	Top Derivatives Exchanges, \$m and bps					Top Spot Exchanges, \$m			
Product	1d	7d	30d	0/I	Exchange	1d Vol	O/I	Mkr	Tkr	Exchange	Score	1d Vol
Spot	16	108	595	n/a	Binance	26,442	32,119	2.0	4.0	Binance	9.9	11,038
Perpetuals	28	185	989	11	OKX	7,913	932	2.0	5.0	Coinbase	8.0	1,076
Futures	0	5	48	0	Bybit	4,562	3,018	1.0	6.0	Kraken	7.5	439
Options	0	0	0	0	KuCoin	1,260	1,392	2.0	6.0	KuCoin	6.6	329

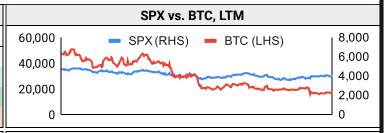


Top Volu	me, 1d, \$m	Top Volume	e, %20d Avg
USDT	34,425	SHIB	1615%
BTC	18,724	TON	343%
SHIB	10,377	STX	332%
BUSD	5,310	BSV	231%
ETH	4,786	NEO	213%

Low Volume,	%20d Avg
BTSE	19%
WBTC	48%
LDO	52%
CRV	56%
USDP	60%

Traditional Finance

	Global Equity Markets*								
	US	US Grwth	UK	Germany	Japan	HK			
1D	-1%	-1%	0%	0%	0%	1%			
7D	-2%	-2%	0%	-1%	1%	4%			
90D	0%	-4%	9%	14%	8%	7%			
365D	-16%	-28%	-1%	-22%	-17%	-9%			

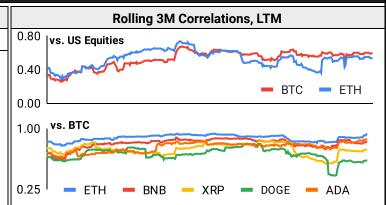


10-Year Treasury Yields									
	US	Brazil	UK	Germany	Japan	HK			
Last	3.53%	12.98%	3.16%	1.88%	0.25%	3.36%			
1d Chg	-0.04	-0.06	-0.02	-0.04	0.00	-0.06			

Commodities & FX									
	WTI Gas Gold USD/EUR USD/JP								
Last	71.8	6.89	1,799	0.95	137.0				
1d % Chg	1.1%	1d % Chg 1.1% 10.3% -0.6% -0.4% 0.3%							

Correlations

	Intra-Crypto Correlations, LTM										
	втс	ETH	BNB	XRP	DOGE	ADA					
BTC ETH											
ETH	0.89										
BNB	0.83	0.84									
XRP	0.75	0.75	0.75								
BNB XRP DOGE ADA	0.65	0.66	0.65	0.60							
ADA	0.78	0.78	0.77	0.74	0.63						



Crypto News

Exclusive: U.S. Justice Dept is split over charging Binance as crypto world falters, sources say - Reuters

Arbitrum money market Lodestar Finance exploited - The Block

Grayscale says SEC filed first legal brief in ongoing bitcoin futures ETF lawsuit - The Block

Chinese authorities break up billion-dollar crypto money laundering ring: China News - The Block

Bank of England opens applications for 'proof of concept' CBDC wallet - Cointelegraph

Terra co-founder Do Kwon hiding out in Serbia, authorities say - Cointelegraph

3Commas denies staff members stole API keys - Cointelegraph

Former top SEC crypto regulator hired by Caroline Ellison - Cointelegraph



December 12, 2022

About GSR

GSR is a global leader in digital asset trading, market making, OTC derivatives, and investments. We operate in a culture of excellence and leverage our first-rate reputation, deep relationships and proprietary trading technology to move swiftly and capitalize on market opportunities.

GSR's experienced team brings together decades of institutional trading expertise, while our industry-leading proprietary technology stack anchors everything we do.

Our main service areas are: market making; proprietary and algorithmic trading; client execution; structured products; risk management solutions; and portfolio investments.

For more information or if we can help with anything, please see gsr.io or contact us at gsr@gsr.io.

Follow GSR for more content: <u>Twitter</u> <u>Telegram</u> <u>LinkedIn</u>

Authors

Matt Kunke, Junior Strategist

Twitter Telegram Linkedin

Brian Rudick, Senior Strategist

Telegram LinkedIn

Required Disclosures

*Based on price returns for the following ETFs: VOO, QQQ, EWU, EWG, EWJ, and EWH.

This material is provided by GSR (the "Firm") solely for informational purposes, is intended only for sophisticated, institutional investors and does not constitute an offer or commitment, a solicitation of an offer or commitment, or any advice or recommendation, to enter into or conclude any transaction (whether on the terms shown or otherwise), or to provide investment services in any state or country where such an offer or solicitation or provision would be illegal. The Firm is not and does not act as an advisor or fiduciary in providing this material.

This material is not a research report, and not subject to any of the independence and disclosure standards applicable to research reports prepared pursuant to FINRA or CFTC research rules. This material is not independent of the Firm's proprietary interests, which may conflict with the interests of any counterparty of the Firm. The Firm trades instruments discussed in this material for its own account, may trade contrary to the views expressed in this material, and may have positions in other related instruments.

Information contained herein is based on sources considered to be reliable, but is not guaranteed to be accurate or complete. Any opinions or estimates expressed herein reflect a judgment made by the author(s) as of the date of publication, and are subject to change without notice. Trading and investing in digital assets involves significant risks including price volatility and illiquidity and may not be suitable for all investors. The Firm is not liable whatsoever for any direct or consequential loss arising from the use of this material. Copyright of this material belongs to GSR. Neither this material nor any copy thereof may be taken, reproduced or redistributed, directly or indirectly, without prior written permission of GSR.

		Sources		
CoinGecko	Santiment	DefiPulse	WoldCoinIndex.com	Yahoo
CoinMarketCap	Skew	TradingView DefiLlama	Investing.com	Google