

# March 2, 2023

	Crypto Leaderboard											
Rank	Name	Ticker	Price	24h	7d	30d	24h Vol \$m	MC \$m	1-Year Chart			
1	Bitcoin	ВТС	\$23,278	-2%	-4%	1%	29,615	449,163	~~~			
2	Ethereum	ETH	\$1,626	-2%	-1%	2%	8,213	195,805	~~~~			
3	Tether	USDT	\$1.00	0%	0%	0%	36,875	71,021	7			
4	BNB	BNB	\$296	-3%	-5%	-5%	523	46,877	~~~~~			
5	USD Coin	USDC	\$1.00	0%	0%	0%	3,497	42,853	Whannam			
6	XRP	XRP	\$0.38	-2%	-5%	-8%	934	19,157	~			
7	OKB	OKB	\$49.9	-3%	-5%	33%	53	12,315	~			
8	Cardano	ADA	\$0.35	-4%	-10%	-11%	230	12,286	~~~			
9	Dogecoin	DOGE	\$0.08	-3%	-6%	-17%	293	11,074	~~~~			
10	Polygon	MATIC	\$1.2	-4%	-14%	8%	491	10,841	~~~~			

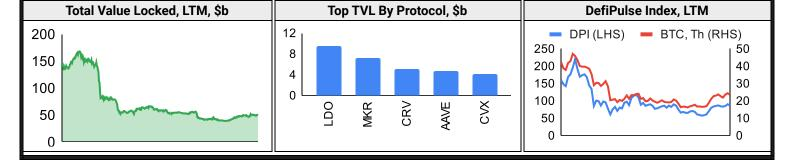
## **Top & Bottom Performers - Top 100 Tokens**

24h		7 Days		30 [	30 Days		Days	365 Days	
LUNC	4%	AGIX	29%	CFX	301%	AGIX	1130%	AGIX	355%
GUSD	2%	STX	24%	STX	228%	CFX	658%	OKB	174%
BSV	0%	MKR	17%	AGIX	191%	FET	615%	BGB	144%
FRAX	0%	SNX	14%	WEMIX	162%	STX	267%	TWT	78%
STX	-7%	KLAY	-18%	DOGE	-17%	CHZ	-21%	AXS	-83%
RPL	-8%	HBAR	-18%	FTM	-18%	DOGE	-22%	CRO	-83%
KLAY	-10%	XTZ	-20%	TWT	-22%	HT	-25%	OSMO	-92%
IMX	-11%	CFX	-22%	APT	-24%	TWT	-47%	LUNC	-100%

#### **Category Performance**

	Category 1 critorinance										
Category	7d	30d	90d	180d	365d	Ecosystem	7d	30d	90d	180d	365d
Meme	-11%	28%	89%	101%	-34%	Gnosis Chain	-5%	20%	48%	11%	-62%
Other DeFi	-4%	15%	59%	24%	-33%	Polkadot	-8%	16%	31%	10%	-52%
Scaling	-12%	12%	63%	26%	-60%	Solana	-6%	13%	43%	-19%	-72%
IoT/Data/Comp.	-9%	9%	25%	-8%	-65%	Polygon	-8%	12%	34%	13%	-49%
DEX	-4%	7%	30%	-3%	-59%	Tron	-3%	11%	26%	9%	-25%
Smart Contract	-7%	4%	31%	-9%	-59%	Avalanche	-5%	11%	29%	-2%	-57%
Privacy	-4%	3%	20%	-6%	-56%	BSC	-8%	7%	18%	5%	-46%
CEXs	-4%	2%	23%	12%	-25%	Cosmos	-8%	6%	71%	43%	-53%
Currency	-5%	-1%	14%	8%	-48%	70%			1-Year E	3TC Domin	ance
Lending	-3%	-4%	11%	-29%	-67%	50%					
Gaming/Entertai	-10%	-6%	25%	-22%	-70%	30%					

## DeFi

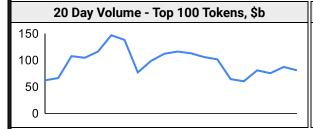




# March 2, 2023

### **Trading Volume**

Aggregate Volumes by Product, \$b					Top Derivatives Exchanges, \$m and bps					Top Spot Exchanges, \$m		
Product	1d	7d	30d	O/I	Exchange	1d Vol	O/I	Mkr	Tkr	Exchange	Score	1d Vol
Spot	23	179	850	n/a	Binance	40,302	34,104	2.0	4.0	Binance	9.9	15,254
Perpetuals	46	329	1,650	12	Bybit	8,503	3,951	1.0	6.0	Coinbase	7.8	1,059
Futures	0	3	15	1	OKX	10,781	3,031	2.0	5.0	Kraken	7.5	510
Options*	0	5	28	n/a	KuCoin	1,737	1,553	2.0	6.0	KuCoin	6.9	617



Top Volu	me, 1d, \$m	<b>Top Volume</b>	, %20d Avg
USDT	31,370	MKR	228%
BTC	22,506	LUNC	165%
ETH	7,375	EDGT	157%
BUSD	5,948	BSV	145%
USDC	3,716	SNX	127%

Low Volume,	%20d Avg
ZIL	38%
GRT	41%
NEO	41%
USDD	42%
SAND	48%

#### **Traditional Finance**

	Global Equity Markets*										
	US	US Grwth	UK	Germany	Japan	HK					
1D	0%	-1%	1%	1%	0%	2%					
7D	-1%	-2%	0%	-1%	-1%	2%					
90D	-3%	0%	2%	7%	0%	2%					
365D	-10%	-16%	-4%	-3%	-10%	-7%					

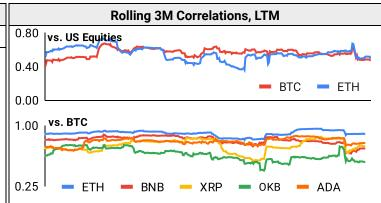


	10-Year Treasury Yields									
	US	Brazil	UK	Germany	Japan	HK				
Last	4.06%	13.44%	3.91%	2.73%	0.50%	3.90%				
1d Chg	0.06	-0.04	0.07	0.01	-0.01	-0.07				

Commodities & FX											
	WTI Gas Gold USD/EUR USD/JPY										
Last	77.9	2.81	1,842	0.94	136.8						
1d % Chg	<b>1d % Chg</b> 0.2% -0.1% -0.2% 0.7% 0.4%										

### Correlations

	Intra-Crypto Correlations, LTM										
	втс	ETH	BNB	XRP	ОКВ	ADA					
BTC ETH											
	0.90										
BNB	0.82	0.83									
BNB XRP OKB ADA	0.75	0.76	0.75								
ОКВ	0.61	0.61	0.62	0.55							
ADA	0.80	0.80	0.79	0.76	0.59						



#### **Crypto News**

Chainlink introduces new developer platform called Functions - The Block

Figment Capital seeks \$50 million for second venture fund: source - The Block

Safe releases new development stack called 'Core' with Stripe and Gelato - The Block

Visa's crypto strategy isn't going anywhere after report firm was 'slamming the brakes' - The Block

Binance custody partner clarifies Singapore licensing plans - Cointelegraph

Binance's Al-powered NFT generator hits 10K mints in 2.5 hours - Cointelegraph

Notorious Monkey Drainer crypto scammer says they're 'shutting down' - Cointelegraph

Polygon launches decentralized ID product powered by ZK proofs - Cointelegraph



## March 2, 2023

#### **About GSR**

GSR is a global leader in digital asset trading, market making, OTC derivatives, and investments. We operate in a culture of excellence and leverage our first-rate reputation, deep relationships and proprietary trading technology to move swiftly and capitalize on market opportunities.

GSR's experienced team brings together decades of institutional trading expertise, while our industry-leading proprietary technology stack anchors everything we do.

Our main service areas are: market making; proprietary and algorithmic trading; client execution; structured products; risk management solutions; and portfolio investments.

For more information or if we can help with anything, please see gsr.io or contact us at gsr@gsr.io.

Follow GSR for more content:	<u>Twitter</u> <u>Telegram</u> <u>LinkedIn</u>
	Authors
Matt Kunke, Junior Strategist	<u>Twitter</u> <u>Telegram</u> <u>Linkedin</u>
Brian Rudick, Senior Strategist	<u>Twitter</u> <u>Telegram</u> <u>LinkedIn</u>

#### **Required Disclosures**

\*Options volume is based on Deribit's volume in BTC/ETH/SOL and converted to \$ volume based on current prices. Market returns are based on price returns for the following ETFs: VOO, QQQ, EWU, EWG, EWJ, and EWH.

This material is provided by GSR (the "Firm") solely for informational purposes, is intended only for sophisticated, institutional investors and does not constitute an offer or commitment, a solicitation of an offer or commitment, or any advice or recommendation, to enter into or conclude any transaction (whether on the terms shown or otherwise), or to provide investment services in any state or country where such an offer or solicitation or provision would be illegal. The Firm is not and does not act as an advisor or fiduciary in providing this material.

This material is not a research report, and not subject to any of the independence and disclosure standards applicable to research reports prepared pursuant to FINRA or CFTC research rules. This material is not independent of the Firm's proprietary interests, which may conflict with the interests of any counterparty of the Firm. The Firm trades instruments discussed in this material for its own account, may trade contrary to the views expressed in this material, and may have positions in other related instruments.

Information contained herein is based on sources considered to be reliable, but is not guaranteed to be accurate or complete. Any opinions or estimates expressed herein reflect a judgment made by the author(s) as of the date of publication, and are subject to change without notice. Trading and investing in digital assets involves significant risks including price volatility and illiquidity and may not be suitable for all investors. The Firm is not liable whatsoever for any direct or consequential loss arising from the use of this material. Copyright of this material belongs to GSR. Neither this material nor any copy thereof may be taken, reproduced or redistributed, directly or indirectly, without prior written permission of GSR.

		Sources		
CoinGecko	Santiment	DefiPulse	WoldCoinIndex.com	Yahoo
CoinMarketCap	Deribit	TradingView	Investing.com	Google
		DefiLlama		