

March 3, 2023

Crypto Leaderboard									
Rank	Name	Ticker	Price	24h	7d	30d	24h Vol \$m	MC \$m	1-Year Chart
1	Bitcoin	BTC	\$22,347	-4%	-7%	-6%	34,284	430,989	~~~~
2	Ethereum	ETH	\$1,572	-3%	-5%	-4%	10,753	189,184	~~~~
3	Tether	USDT	\$1.00	0%	0%	0%	43,868	71,176	7
4	BNB	BNB	\$290	-3%	-6%	-9%	514	45,637	~~~~~
5	USD Coin	USDC	\$1.00	0%	0%	0%	3,947	43,218	Whannam
6	XRP	XRP	\$0.37	-2%	-6%	-11%	1,271	18,734	~
7	OKB	OKB	\$49.4	-1%	-5%	30%	57	12,174	~~
8	Cardano	ADA	\$0.34	-3%	-11%	-14%	409	11,910	~~~~
9	Polygon	MATIC	\$1.17	-3%	-14%	-2%	661	10,558	~~~~
10	Dogecoin	DOGE	\$0.08	-5%	-9%	-19%	655	10,555	~~~~

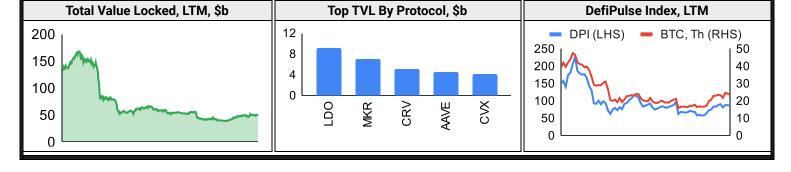
Top & Bottom Performers - Top 100 Tokens

24h		7 Days		30 Days		90 Days		365 Days	
IMX	8%	MKR	25%	STX	199%	AGIX	990%	AGIX	329%
CSPR	7%	CSPR	14%	WEMIX	142%	FET	587%	OKB	157%
EOS	4%	AGIX	13%	AGIX	140%	STX	246%	BGB	134%
MKR	4%	SNX	9%	BGB	86%	WEMIX	181%	TWT	55%
BSV	-8%	KLAY	-19%	MANA	-25%	CHZ	-23%	AXS	-83%
ZEC	-8%	ZIL	-20%	TWT	-26%	DOGE	-24%	CRO	-83%
LUNC	-11%	FIL	-20%	FTM	-26%	HT	-26%	OSMO	-92%
AGIX	-12%	WEMIX	-21%	APT	-35%	TWT	-47%	LUNC	-100%

Category Performance

Category	7d	30d	90d	180d	365d	Ecosystem	7d	30d	90d	180d	365d
Meme	-11%	18%	87%	89%	-33%	Gnosis Chain	-7%	12%	49%	5%	-62%
Other DeFi	0%	8%	63%	22%	-34%	Tron	-3%	7%	25%	6%	-25%
Scaling	-10%	1%	63%	21%	-60%	Solana	-4%	6%	38%	-23%	-72%
IoT/Data/Comp.	-8%	-1%	23%	-13%	-66%	Polkadot	-6%	5%	29%	3%	-54%
CEXs	-5%	-2%	21%	8%	-28%	Avalanche	-2%	4%	31%	-5%	-57%
DEX	-5%	-3%	25%	-9%	-59%	Polygon	-8%	1%	32%	6%	-51%
Smart Contract	-6%	-3%	30%	-14%	-60%	BSC	-9%	-3%	15%	-1%	-48%
Privacy	-6%	-5%	15%	-12%	-57%	Cosmos	-9%	-5%	68%	36%	-54%
Currency	-6%	-8%	11%	1%	-49%	70%			1-Year E	3TC Domin	ance
Lending	-4%	-10%	9%	-31%	-68%	50%					
Gaming/Entertaiı	-10%	-14%	23%	-27%	-71%	30%					

DeFi

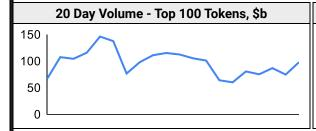




March 3, 2023

Trading Volume

Aggregate Volumes by Product, \$b					Top Derivatives Exchanges, \$m and bps				Top Spot Exchanges, \$m			
Product	1d	7d	30d	0/I	Exchange	1d Vol	O/I	Mkr	Tkr	Exchange	Score	1d Vol
Spot	28	164	811	n/a	Binance	48,112	32,886	2.0	4.0	Binance	9.9	18,632
Perpetuals	58	305	1,570	11	Bybit	11,159	3,618	1.0	6.0	Coinbase	7.7	1,589
Futures	0	3	15	1	окх	13,476	2,773	2.0	5.0	Kraken	7.5	661
Options*	1	5	27	n/a	KuCoin	2,176	1,528	2.0	6.0	KuCoin	6.8	719



Top Volu	me, 1d, \$m	Top Volume	, %20d Avg
USDT	37,611	EOS	213%
BTC	26,214	BSV	201%
ETH	9,627	CSPR	200%
BUSD	7,824	MKR	190%
USDC	4,191	LUNC	182%

Low Volum	e, %20d Avg
NEO	47%
ZIL	55%
XEC	59%
KLAY	59%
GRT	62%

Traditional Finance

Global Equity Markets*								
	US	US Grwth	UK	Germany	Japan	HK		
1D	1%	1%	0%	0%	0%	1%		
7D	0%	1%	1%	1%	1%	5%		
90D	-1%	2%	3%	8%	2%	3%		
365D	-9%	-14%	-1%	0%	-10%	-6%		

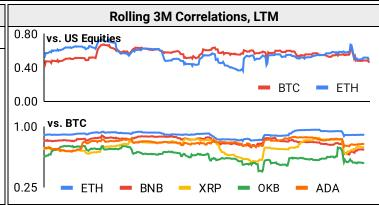
SPX vs. BTC, LTM							
50,000	8,000						
40,000	6,000						
30,000	4,000						
20,000 BTC (LHS)	2,000						
	0						

10-Year Treasury Yields								
	US Brazil UK Germany Japan HK							
Last	4.00%	13.59%	3.89%	2.72%	0.50%	3.88%		
1d Chg	-0.07	-0.03	0.01	-0.04	0.00	-0.07		

Commodities & FX							
WTI Gas Gold USD/EUR USD/JPY							
Last	77.8	2.83	1,850	0.94	136.3		
1d % Chg -0.5% 2.2% 0.5% -0.1% -							

Correlations

	Intra-Crypto Correlations, LTM									
	втс	ETH	BNB	XRP	ОКВ	ADA				
втс										
ETH	0.90									
BNB	0.82	0.83								
XRP	0.74	0.76	0.75							
ОКВ	0.62	0.61	0.62	0.55						
ADA	0.80	0.80	0.79	0.76	0.59					



Crypto News

Magic Eden to host more than a dozen free gaming NFT mints in March - The Block

Ethereum developers deploy "EntryPoint" to let wallets operate as smart contracts - The Block

Decentralized music platform Audius names Sirius XM/Pandora exec as chief business officer - The Block

UAE free zone to explore Bitcoin payments for services, lawyer says - Cointelegraph

Celsius Custody customers finally begin withdrawals 263 days after freeze - Cointelegraph

MicroStrategy, Tether adds to firms distancing from Silvergate as stock dives 57% - Cointelegraph

Binance 'not planning any layoffs,' 500 roles to be filled in H1 - Cointelegraph

FTX presentation shows 'massive shortfall' in firm's assets - Cointelegraph



March 3, 2023

About GSR

GSR is a global leader in digital asset trading, market making, OTC derivatives, and investments. We operate in a culture of excellence and leverage our first-rate reputation, deep relationships and proprietary trading technology to move swiftly and capitalize on market opportunities.

GSR's experienced team brings together decades of institutional trading expertise, while our industry-leading proprietary technology stack anchors everything we do.

Our main service areas are: market making; proprietary and algorithmic trading; client execution; structured products; risk management solutions; and portfolio investments.

For more information or if we can help with anything, please see gsr.io or contact us at gsr@gsr.io.

Follow GSR for more content:	<u>Twitter</u> <u>Telegram</u> <u>LinkedIn</u>
	Authors
Matt Kunke, Junior Strategist	<u>Twitter</u> <u>Telegram</u> <u>Linkedin</u>
Brian Rudick, Senior Strategist	<u>Twitter</u> <u>Telegram</u> <u>LinkedIn</u>

Required Disclosures

*Options volume is based on Deribit's volume in BTC/ETH/SOL and converted to \$ volume based on current prices. Market returns are based on price returns for the following ETFs: VOO, QQQ, EWU, EWG, EWJ, and EWH.

This material is provided by GSR (the "Firm") solely for informational purposes, is intended only for sophisticated, institutional investors and does not constitute an offer or commitment, a solicitation of an offer or commitment, or any advice or recommendation, to enter into or conclude any transaction (whether on the terms shown or otherwise), or to provide investment services in any state or country where such an offer or solicitation or provision would be illegal. The Firm is not and does not act as an advisor or fiduciary in providing this material.

This material is not a research report, and not subject to any of the independence and disclosure standards applicable to research reports prepared pursuant to FINRA or CFTC research rules. This material is not independent of the Firm's proprietary interests, which may conflict with the interests of any counterparty of the Firm. The Firm trades instruments discussed in this material for its own account, may trade contrary to the views expressed in this material, and may have positions in other related instruments.

Information contained herein is based on sources considered to be reliable, but is not guaranteed to be accurate or complete. Any opinions or estimates expressed herein reflect a judgment made by the author(s) as of the date of publication, and are subject to change without notice. Trading and investing in digital assets involves significant risks including price volatility and illiquidity and may not be suitable for all investors. The Firm is not liable whatsoever for any direct or consequential loss arising from the use of this material. Copyright of this material belongs to GSR. Neither this material nor any copy thereof may be taken, reproduced or redistributed, directly or indirectly, without prior written permission of GSR.

		Sources		
CoinGecko	Santiment	DefiPulse	WoldCoinIndex.com	Yahoo
CoinMarketCap	Deribit	TradingView	Investing.com	Google
		DefiLlama		