

	Crypto Leaderboard												
Rank	Name	Ticker	Price	24h	7d	30d	24h Vol \$m	MC \$m	1-Year Chart				
1	Bitcoin	BTC	\$47,601	6%	10%	2%	37,234	934,080	~~~~~~~~~~~~~~~~~~~~~~~~~~~~~~~~~~~~~~				
2	Ethereum	ETH	\$2,524	4%	9%	-2%	14,640	303,747	~~~~~~~~~~~~~~~~~~~~~~~~~~~~~~~~~~~~~~				
3	Tether	USDT	\$1.00	0%	0%	0%	42,484	96,541	A				
4	BNB	BNB	\$326	2%	8%	7%	1,101	50,224					
5	Solana	SOL	\$106	3%	5%	3%	2,747	46,273					
6	XRP Ledger	XRP	\$0.53	2%	3%	-13%	916	28,634					
7	USD Coin	USDC	\$1.00	0%	0%	0%	8,218	27,863	J.				
8	Lido stETH	STETH	\$2,526	4%	9%	-3%	18	24,231	~~~~~~~~~~~~~~~~~~~~~~~~~~~~~~~~~~~~~~~				
9	Cardano	ADA	\$0.54	3%	6%	-4%	531	19,077	~~~				
10	Avalanche	AVAX	\$37.4	5%	2%	-3%	606	13,698	~~~				

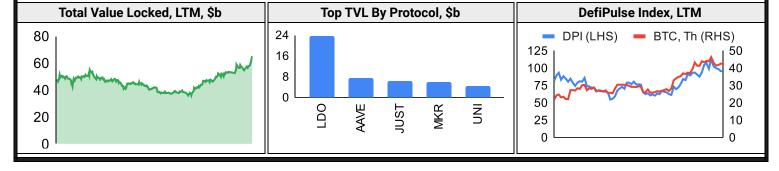
# Top & Bottom Performers - Top 100 Tokens

24h		7 Days		30 Days		90 Days		365 Days	
RUNE	19%	KAS	32%	TAO	108%	SEI	413%	KAS	1950%
TAO	11%	BTT	31%	SUI	91%	TIA	401%	INJ	974%
PYTH	10%	RUNE	24%	FLR	67%	HNT	249%	STX	534%
BEAM	9%	STX	16%	RON	35%	TAO	224%	SOL	416%
RON	-2%	APT	-4%	MNT	-17%	CRO	-18%	ALGO	-32%
FLR	-2%	WEMIX	-7%	XMR	-17%	OKB	-19%	SAND	-36%
XMR	-3%	RON	-13%	LDO	-21%	XRP	-21%	GALA	-46%
STX	-5%	XMR	-27%	WEMIX	-21%	XMR	-27%	APE	-72%

# Category Performance

					<u> </u>						
Category	7d	30d	90d	180d	365d	Ecosystem	7d	30d	90d	180d	365d
IoT/Data/Comp.	4%	6%	59%	106%	50%	Avalanche	5%	7%	29%	50%	43%
Other DeFi	5%	1%	27%	74%	106%	Tron	6%	6%	9%	46%	47%
Currency	7%	-3%	15%	30%	46%	Polygon	4%	2%	17%	56%	40%
Smart Contract	5%	-3%	36%	76%	45%	Ethereum	4%	-4%	10%	37%	30%
Gaming/Entertai	5%	-5%	17%	51%	5%	Polkadot	7%	-5%	18%	45%	6%
Lending	4%	-6%	6%	44%	32%	Cosmos	8%	-5%	52%	120%	141%
Meme	6%	-6%	-1%	9%	-20%	BSC	4%	-8%	30%	74%	71%
DEX	5%	-6%	14%	75%	42%	Solana	4%	-13%	27%	79%	87%
CEXs	-1%	-8%	-1%	28%	7%	70%			1-Year E	3TC Domin	ance
Privacy	-3%	-10%	-9%	-3%	-38%	50%					
Scaling	9%	-11%	91%	112%	37%	30%					

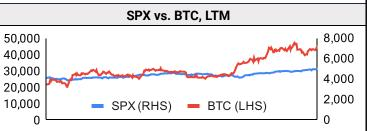
## DeFi





う影り	派USK February 9, 2024											
	Trading Volume											
Aggregat	te Volum	es by Pro	oduct, \$b	,	Top Deri	ivatives Excha	anges, \$	m and l	ps	Top Spc	ot Exchan	ges, \$m
Product	1d	7d	30d	O/I	Exchange	1d Vol	O/I	Mkr	Tkr	Exchang	e Score	1d Vol
Spot	34	160	938	n/a	Binance	50,856	13,628	2.0	4.0	Binance	9.9	17,594
Perpetuals	244	1,180	6,770	220	Bybit	17,838	8,747	2.0	5.5	Coinbase	e 8.2	2,496
Futures	0	2	12	1	OKX	20,358	4,892	2.0	5.0	Bybit	7.8	4,017
Options	2	7	43	n/a	KuCoin	1,712	1,647	2.0	6.0	OKX	7.6	2,255
Daily Spot Volur	me, Top 1	100 Toke	ns Last 2	20d, \$b	Top Volun	me, 1d, \$m	Top Vo	lume, %	%20d Avg	g Low V	/olume, %	20d Avg
200 Current	nt •• 3N	√l Ago •	- 6M Ag	, <b>o</b>	USDT	49,937	KAS	3	282%	СН	IZ	48%
150				1	BTC	34,121	STX	(	275%	ОК	Œ	51%
100	1		نىبر.	أستنبه	ETH	12,914	CRC	)	253%	WEN	ΛIX	55%
50		7	A CONTRACTOR OF THE PARTY OF TH	*******	USDC	7,578	ВТТ	Γ	246%	RET	ГН	57%
0					FDUSD	7,152	RUN	<i>Ι</i> Ε	219%	CF	Χ	57%
	Traditional Finance											
	Glob	al Equity	Markets	į				SPX	vs. BTC,	, LTM		

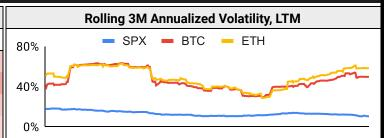
Global Equity Markets											
US USGrwth UK Germany Japan HK											
1D	0%	0%	0%	0%	0%	-1%					
7D	2%	3%	-1%	-1%	-1%	1%					
90D	<b>90D</b> 14% 15% 7% 11% 11% -4%										
<b>365D</b> 23% <b>43</b> % 4% 7% 17% <b>-23</b> %											



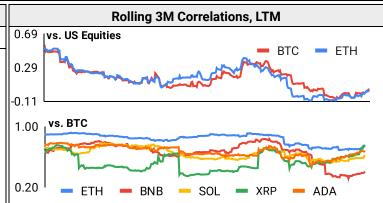
10-Year Treasury Yields											
	US Brazil UK Germany Japan HK										
Last	4.16%	10.77%	4.08%	2.35%	0.72%	3.64%					
1d Chg	d Chg -0.01 0.09 0.20 0.11 0.00 -0.02										

	Commodities & FX										
НK		WTI	Gas	Gold	USD/EUR	USD/JPY					
64%	Last	76.1	1.86	2,043	0.93	149.3					
0.02	1d % Chg	-0.1%	-3.0%	-0.3%	-0.1%	0.0%					
Vola	olatility										

Annualized Volatility												
	BTC ETH BNB SOL XRP ADA											
30D	48%	45%	42%	74%	39%	58%						
90D	49%	53%	53%	106%	48%	88%						
180D	44%	48%	43%	98%	50%	69%						
365D	44%	47%	44%	88%	93%	69%						



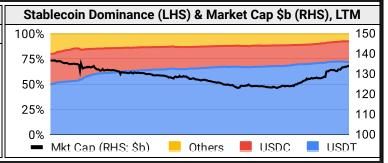
Correl												
Intra-Crypto Correlations, LTM												
	втс	ETH	BNB	SOL	XRP	ADA	0.69	vs				
втс							0.29					
ETH	0.81						0.11					
BNB	0.59	0.59					-0.11	`				
SOL	0.63	0.58	0.45				1.00	V				
XRP	0.40	0.47	0.34	0.42								
ADA	0.65	0.67	0.54	0.65	0.63		0.20	l				





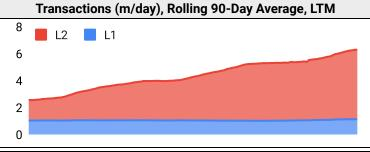
### **Stablecoins**

Stablecoin Market Size and Volume, \$m										
Ticker Price 1d Vol 20d Avg Vol Market Cap										
USDT	1.00	49,937	35,499	96,195						
USDC	1.00	7,578	5,036	27,775						
DAI	1.00	130	162	5,348						
TUSD	0.98	123	99	1,460						
USDD	#N/A	#N/A	#N/A	723						
FRAX	1.00	7	10	650						



### **Ethereum Mainnet & Layer 2s**

Mainnet & Layer 2 Transactions (m/day) and L2 TVL (\$m)										
Network	1d	30d Avg	TVL	Tech Type						
zkSync Era	1.0	1.4	488	ZKR						
Ethereum	1.1	1.2	-	Mainnet						
Arbitrum One	0.7	8.0	11,350	ORU						
Mantle	0.2	0.4	318	Optimium						
Arbitrum Nova	0.4	0.4	32	Optimium						
OP Mainnet	0.3	0.3	5,790	ORU						
Base	0.4	0.3	800	ORU						
Immutable X	0.2	0.2	228	App-specific Validium						
ApeX	0.2	0.2	84	App-specific Validium						
Linea	0.1	0.2	179	ZKR						



Layer 2 Token Performance & Market Cap (\$m)											
MATIC IMX OP ARB MNT											
30d Return	<b>30d Return</b> 2% <b>26%</b> -7% 0% -4%										
Market Cap	Market Cap 7,870 3,250 3,240 2,480 2,020										

## **NFTs and DAOs**

NFT Collection Stats (in ETH)						DAO Treasury Amount (\$m) and Composition					
Collection	Floor	Listings	3M Ret.	3M Vol	Market Cap	DAO	Treasury	Stables	BTC/ETH	Own Tokens	Other
CryptoPunks	59.7	943	1%	31,964	596,900	Arbitrum	6,885	0%	0%	100%	0%
Bored Ape	24.0	351	-23%	130,623	240,000	Optimism	2,784	0%	0%	100%	0%
Pudgy Penguins	18.4	369	256%	107,783	163,539	Uniswap	2,612	0%	0%	100%	0%
Autoglyphs	250.0	4	-16%	290	128,000	Mantle	2,154	4%	3%	86%	7%
Mutant Ape	4.2	838	-27%	113,396	82,781	ENS	1,561	0%	0%	93%	7%
Squiggle	7.7	235	-22%	2,503	76,454	Ethereum	770	0%	100%	0%	0%
Azuki	6.6	616	8%	113,532	65,930	Golem	441	0%	93%	7%	0%
Pandora	11.5	31	0%	40,288	64,355	Lido	424	0%	24%	76%	0%
Fidenza	63.0	42	19%	2,389	62,937	Merit Circle	417	7%	1%	90%	2%
The Captainz	4.3	109	10%	10,965	42,496	Gnosis	396	8%	25%	49%	18%

### **Crypto News**

Bitcoin Crosses \$46K as Year of 'Long' Begins, Easing ETF Selloff - CoinDesk

Bitcoin price passes \$46K after S&P 500 reaches historic highs - Cointelegraph

Kraken, OKX the latest crypto exchanges moving into new markets - Blockworks

Polygon zkEVM prover reaches Type 1 status - Blockworks

New Hut 8 CEO prepared to make 'hard decisions' to nix inefficiencies - Blockworks

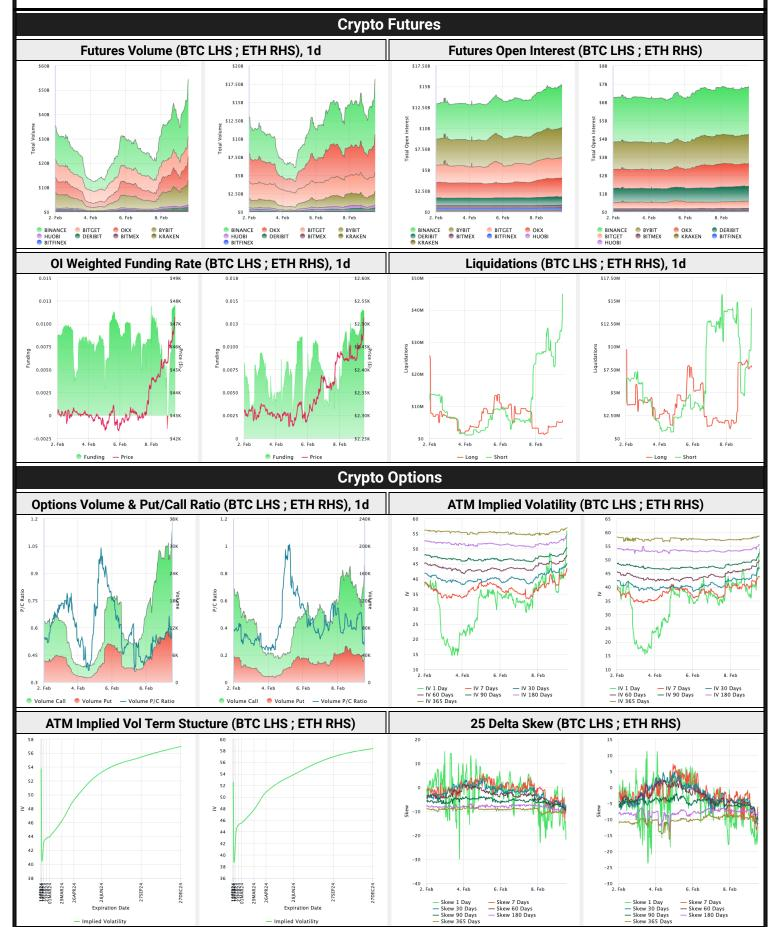
Farcaster just might be the new Crypto Twitter - Blockworks

What Is ERC-404? The Experimental Standard Whose First Token Has Rocketed 12,000% in One Week - CoinDesk

Layer-2 Blockchain Developer StarkWare Plans 'Cairo' to Verify Layer-3s - CoinDesk

Polygon Releases 'Type 1 Prover,' Claiming Milestone Set by Ethereum's Vitalik Buterin - CoinDesk







#### **About GSR**

GSR has over a decade of extensive experience in the crypto market, serving as a trusted liquidity provider and active, multi-stage investor. Our suite of services includes OTC Trading, Derivatives, and Market Making. GSR is actively involved in every major sector of the digital asset ecosystem, working with token issuers, institutional investors, miners, and leading trading venues.

For more information or if we can help with anything, please see gsr.io or contact us at gsr@gsr.io.

Follow GSR for more content: <u>Twitter Telegram LinkedIn</u>

#### **Authors**

Brian Rudick, Senior Strategist <u>Twitter</u> <u>Telegram</u>

### **Required Disclosures**

This material is provided by GSR (the "Firm") solely for informational purposes, is intended only for sophisticated, institutional investors and does not constitute an offer or commitment, a solicitation of an offer or commitment, or any advice or recommendation, to enter into or conclude any transaction (whether on the terms shown or otherwise), or to provide investment services in any state or country where such an offer or solicitation or provision would be illegal. The Firm is not and does not act as an advisor or fiduciary in providing this material. GSR is not authorised or regulated in the UK by the Financial Conduct Authority. The protections provided by the UK regulatory system will not be available to you. Specifically, information provided herein is intended for institutional persons only and is not suitable for retail persons in the United Kingdom, and no solicitation or recommendation is being made to you in regards to any products or services.

This material is not a research report, and not subject to any of the independence and disclosure standards applicable to research reports prepared pursuant to FINRA or CFTC research rules. This material is not independent of the Firm's proprietary interests, which may conflict with the interests of any counterparty of the Firm. The Firm trades instruments discussed in this material for its own account, may trade contrary to the views expressed in this material, and may have positions in other related instruments.

Information contained herein is based on sources considered to be reliable, but is not guaranteed to be accurate or complete. Any opinions or estimates expressed herein reflect a judgment made by the author(s) as of the date of publication, and are subject to change without notice. Trading and investing in digital assets involves significant risks including price volatility and illiquidity and may not be suitable for all investors. The Firm is not liable whatsoever for any direct or consequential loss arising from the use of this material. Copyright of this material belongs to GSR. Neither this material nor any copy thereof may be taken, reproduced or redistributed, directly or indirectly, without prior written permission of GSR

### **Notes & Sources**

All options data is based on Deribit and derivatives graphics are from Laevitas. Market returns are based on price returns for the following ETFs: VOO, QQQ, EWU, EWG, EWJ, and EWH. Onchain volumes are not considered and thus certain token volumes may be understated (e.g., stETH).

CoinGecko Santiment DefiLlama CoinMarketCap Laevitas

L2Beat Google Finance TradingView Deribit WorldCoinIndex

Cryptorank Investing.com NFT Price Floor CryptoSlate