

# June 10, 2024

	Crypto Leaderboard									
Rank	Name	Ticker	Price	24h	7d	30d	24h Vol \$m	MC \$m	1-Year Chart	
1	Bitcoin	BTC	\$69,434	0%	1%	14%	15,438	1,368,574		
2	Ethereum	ETH	\$3,673	-1%	-2%	26%	7,664	441,376		
3	Tether	USDT	\$1.00	0%	0%	0%	27,508	112,351	-	
4	BNB	BNB	\$639	-6%	2%	8%	1,525	98,570		
5	Solana	SOL	\$159	0%	-3%	10%	1,431	73,460		
6	Lido stETH	STETH	\$3,671	-1%	-2%	26%	52	34,962		
7	USD Coin	USDC	\$1.00	0%	0%	0%	3,039	32,091	my m	
8	XRP Ledger	XRP	\$0.50	0%	-4%	-2%	706	27,578	1	
9	Dogecoin	DOGE	\$0.14	-1%	-9%	1%	628	20,969		
10	Toncoin	TON	\$7.1	-1%	4%	3%	215	17,270		

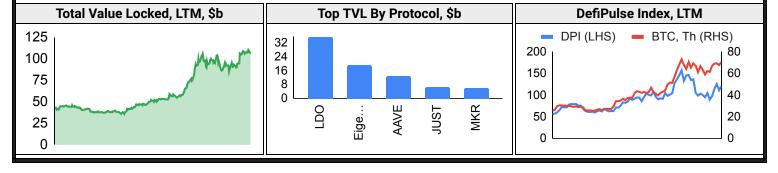
### **Top & Bottom Performers - Top 100 Tokens**

24h		7 Day	7 Days		30 Days		ays	365 Days	
QNT	6%	STX	17%	JASMY	117%	JASMY	86%	BONK	8825%
CHZ	6%	XMR	14%	PEPE	48%	TON	74%	PEPE	1282%
XMR	4%	INJ	10%	UNI	41%	PEPE	52%	JASMY	1045%
KAS	3%	JASMY	6%	KAS	34%	BGB	32%	KAS	966%
BNB	-6%	FTM	-15%	HBAR	-16%	BSV	-51%	XRP	-5%
FIL	-7%	GALA	-17%	RNDR	-17%	FLOW	-51%	ATOM	-7%
W	-7%	LDO	-18%	FET	-22%	ARB	-52%	QNT	-12%
BRETT	-20%	FET	-20%	AKT	-28%	DYDX	-53%	STRK	-17%

#### **Category Performance**

					ategory i	CHOIIIIdiloc		Category i criomanec									
Category	7d	30d	90d	180d	365d	Ecosystem	7d	30d	90d	180d	365d						
Lending	0%	18%	39%	89%	280%	Solana	16%	12%	-19%	27%	237%						
Meme	-5%	15%	-26%	159%	316%	Avalanche	-6%	7%	-32%	25%	118%						
Currency	-5%	-1%	-23%	17%	97%	Ethereum	-8%	6%	-37%	-4%	65%						
IoT/Data/Comp.	-8%	-1%	-38%	41%	161%	BSC	-5%	6%	-8%	51%	134%						
DEX	-7%	-1%	-40%	0%	134%	Polygon	-7%	4%	-25%	30%	101%						
Gaming/Entertai	-10%	-2%	-44%	-2%	126%	Polkadot	-10%	-6%	-32%	27%	97%						
CEXs	0%	-2%	-17%	13%	68%	Tron	1%	-7%	-21%	28%	83%						
Other DeFi	-6%	-4%	-32%	9%	94%	Cosmos	-7%	-10%	-36%	35%	236%						
Smart Contract	-8%	-7%	-34%	23%	136%	70%			1-Year E	TC Domin	ance						
Scaling	-11%	-9%	-45%	24%	72%	50%											
Privacy	-17%	-13%	-39%	-16%	5%	30%											

#### DeFi





XRP

0.43

0.47

0.31

0.44

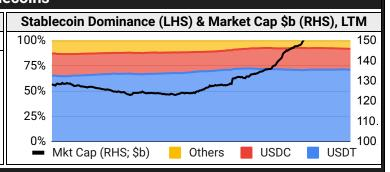
# June 10, 2024

Product	1/////															
Product							Trading	y Volume								
Spot		Aggrega	te Volum	es by P	roduct, \$b	)	Top Der	rivatives Exchanges, \$m and bps Top Spot Exchanges, \$r						ges, \$m		
Perpetuals	Produc	t	1d	7d	30d	O/I	Exchange	1d V	ol	0/I	Mkr	Tkr	Ex	change	Score	1d Vol
Futures	Spot		24	237	1,070	n/a	Binance	30,3	43	21,282	2.0	4.0	Bir	ance	9.9	10,088
Dotions	Perpetu	ıals	1,080	11,840	51,770	603	Bybit	9,22	24	13,511	2.0	5.5	Со	inbase	8.2	846
Daily Spot Volume, Top 100 Tokens Last 20d, \$b   Top Volume, 1d, \$m   Top Volume, 20d Avg   STRK 23% 400 400 4000 4000 4000 4000 4000 4000	Futures	;	0	2	9	1	OKX	11,2	61	7,146	2.0	5.0	ОК	X	7.8	1,468
SOU	Options	3	1	12	57	n/a	Bitget	8,40	2	10,879	2.0	6.0	Byl	bit	7.6	2,459
BTC   16,597   IMX   185%   WBTC   34%   RETH   38%   BONK   44%   PEPE   44%	Daily S <sub>I</sub>	pot Volu	me, Top ´	100 Tok	ens Last 2	20d, \$b	Top Volui	me, 1d, \$m	1	Top Vo	lume, 🤉	%20d Av	g	Low Vol	ume, %	20d Avg
Second   S		<ul><li>Curren</li></ul>	t == 3N	/I Ago	6M Ago	0	USDT	43,727	,	BT1	=	338%		STRK	•	23%
SPX vs. BTC, LTM   S000							BTC		'	IMX	(	185%		WBTC	)	
USDC   3,329   GRT   161%   PEPE   44%	_				· · · · ·									RETH		
Traditional Finance	l I	A Contract of														
SPX vs. BTC, LTM	0 -						USDC	3,329		GRT		161%		PEPE		44%
US							Tradition	al Financ	се							
The color of the										SPX	vs. BTC	, LTI	М			
7D						· -		- 1						Mn	۸. ۸	J.
90D											_				Y-Y-W	
365D   26%   32%   14%   14%   13%   -14%   14%   13%   -14%   14%   13%   -14%   14%   13%   -14%   14%   13%   -14%   14%   14%   13%   -14%   14%   14%   13%   -14%   14%   14%   14%   13%   -14%   1									,		سرسد	سندربهد		•		
The control of the										<b>-</b> 5	SPX (RI	HS) 🛑	ВТ	C (LHS)		
US	365D	26%	32%	14%	14%	13%	-14%	0 '								<del>-</del> 0
Last	ı		1			s				1	Comi			X	1	
Total   Tota																
Note				4.36%				l .				-				
Note	1d Chg	0.03	-0.05	0.09	0.05	-0.01	-0.06	1d % Chg	J	1.0%	4.3%	6 -0.	1%	0.4%	Ď	0.1%
BTC   ETH   BNB   SOL   XRP   DOGE   30D   46%   77%   53%   72%   35%   73%   90D   58%   73%   68%   92%   59%   110%   180D   55%   64%   64%   91%   61%   104%   365D   48%   54%   52%   91%   92%   83%   SOL   XRP   DOGE   80%   SPX   BTC   ETH   40%   40%   64%   91%   61%   104%   61%							Vol	atility								
30D 46% 77% 53% 72% 35% 73% 90D 58% 73% 68% 92% 59% 110% 180D 55% 64% 64% 91% 61% 104% 365D 48% 54% 52% 91% 92% 83% 0% Correlations    Intra-Crypto Correlations, LTM   Rolling 3M Correlations, LTM			Ann	ualized	Volatility					Rolling 3	3M Anı	nualized	l Vo	latility, L	TM	
90D		BTC	ETH	BNB	SOL	XRP	DOGE	80%		<b>-</b> S	PX =	BTC	-	ETH		0
180D	30D	46%	77%	53%	72%	35%	73%						مسد			-
365D 48% 54% 52% 91% 92% 83% 0%  Correlations  Intra-Crypto Correlations, LTM Rolling 3M Correlations, LTM	90D	58%	73%	68%	92%	59%	110%	40%	<b>→</b>	~~~	<u></u>					
Correlations  Intra-Crypto Correlations, LTM  Rolling 3M Correlations, LTM	180D	55%	64%	64%	91%	61%	104%									
Intra-Crypto Correlations, LTM Rolling 3M Correlations, LTM	365D	48%	54%	52%	91%	92%	83%	0% —								
							Corre	lations								
			Intra-Cry	pto Cori	elations,	LTM				Roll	ing 3M	Correla	atior	ns, LTM		
		втс	ETH	BNB	SOL	XRP	DOGE	0.69 <b>vs.</b> l	US E					•		FTI:
BTC BTC ETH	втс		1		1			0.29		, M	R-ma			<b>—</b> BT	IC =	EIH
ETH 0.79	ETH	0.79						<b>\</b> ≈				Thum	_	A		1
BNB 0.55 0.53	BNB	0.55	0.53					- 1	<b>n</b> =-			m		<u> </u>		
SOL 0.63 0.57 0.41 vs. BTC				0.41				1.00 <b>vs.</b>	BTC	<del>,</del>		,				



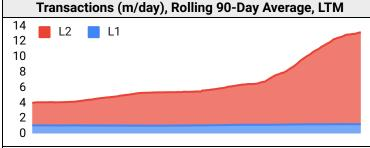
### June 10, 2024

#### **Stablecoins** Stablecoin Market Size and Volume, \$m Ticker Price 1d Vol 20d Avg Vol **Market Cap** USDT 1.00 43,727 60,719 112,454 **USDC** 1.00 3,329 5,521 32,134 DAI 1.00 409 315 5,347 **USDe** 1.00 171 111 3,106 **USDD** 1.00 13 6 730 1.00 **FRAX** 17 648 24



#### **Ethereum Mainnet & Layer 2s**

Mainnet & Lay	er 2 Trar	sactions	(m/day	) and L2 TVL (\$m)
Network	1d	30d Avg	TVL	Tech Type
Base	2.6	2.2		Optimistic Rollup
Arbitrum One	2.0	2.1		Optimistic Rollup
Ethereum	1.1	1.1	-	mainnet
Degen Chain	0.0	1.0		
Linea	0.5	0.7		ZK Rollup
zkSync Era	0.5	0.7		ZK Rollup
Blast	0.8	0.6		Optimistic Rollup
Apex	1.1	0.6		Validium
OP Mainnet	0.4	0.5		Optimistic Rollup
Scroll	0.3	0.3		ZK Rollup



Laye	r 2 Token	Perform	ance & N	larket Cap	(\$b)
	MATIC	IMX	STX	MNT	ARB
24h Return	-1%	+0.53%	-1%	-2%	-1%
Market Cap	6.4	4.0	3.3	3.0	1.2

#### **NFTs and DAOs**

NFT Co	llection	Stats (\$;	Volume	, MC in \$	m)	DAG	O Treasury	/ Amount	(\$m) and	Composition	1
Collection	Floor	% Listed	3M Ret.	3M Vol	Market Cap	DAO	Treasury	Stables	BTC/ETH	Own Tokens	Other
CryptoPunks	108.5k	12%	-39%	89	1,000	Uniswap	3,960	0%	0%	100%	0%
Bored Ape Yacht 0	42.5k	3%	-7%	252	425	Mantle	3,722	2%	23%	74%	1%
Pudgy Penguins	36.1k	3%	-23%	163	321	Arbitrum	3,336	0%	1%	99%	0%
Autoglyphs	514.4k	1%	-39%	1	263	Optimism	1,727	0%	0%	100%	0%
NodeMonkes	16.9k	15%	-46%	81	170	ENS	1,562	0%	0%	90%	10%
Milady Maker	16k	5%	0%	89	161	Ethereum	1,136	0%	100%	0%	0%
Chromie Squiggle	15k	2%	-33%	5	151	Golem	1,002	0%	94%	6%	0%
Azuki	14.4k	2%	0%	87	144	Gnosis	609	6%	28%	49%	17%
Mutant Ape Yacht	7k	4%	-6%	134	137	Merit Circle	463	5%	2%	88%	5%
Mocaverse	15.2k	1%	0%	25	135	YGG	405	3%	1%	96%	0%

#### **Crypto News**

Bitcoin, Ether Little Changed Over Weekend After \$400M Liquidation Rout - CoinDesk

Donald Trump Refers to Himself As 'The Crypto President' in Bid for Donations From Digital Asset Sector: Report - The Daily Hodl

Bitcoin ETFs sucked up 2 months of BTC mining supply in first week of June - Cointelegraph

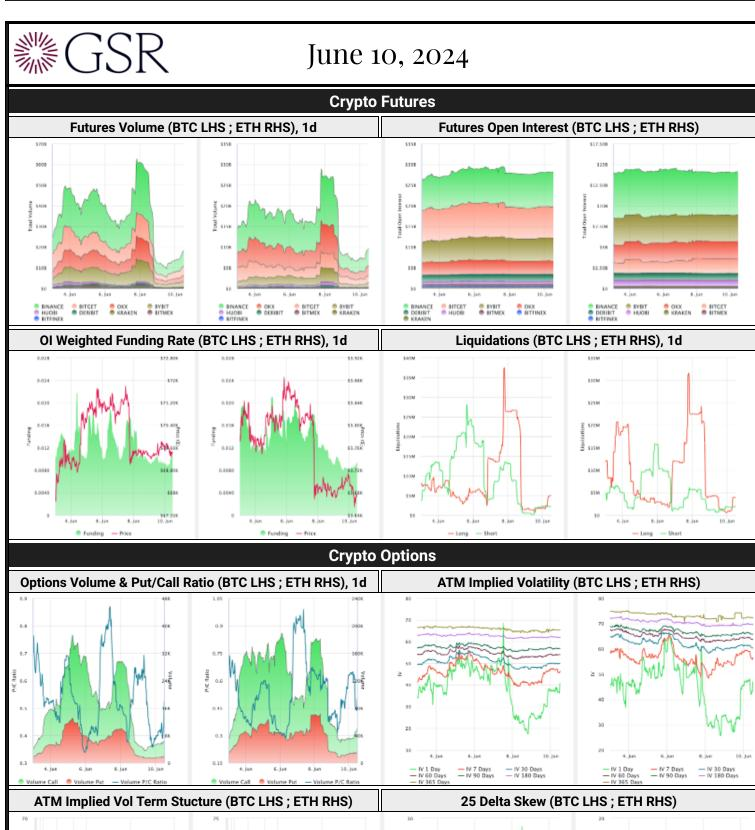
Bakkt Reportedly Considering Sale of Crypto Platform - PYMNTS.com

HSBC China rolls out e-CNY services for corporate clients - The Block

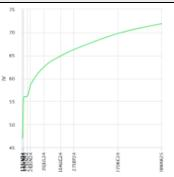
Robinhood's Bitstamp acquisition could open the door for institutional clients - Blockworks

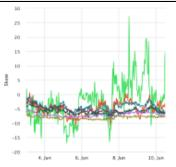
Bitcoin ETFs, Bankruptcy Paybacks Have Given Crypto Lending a Second Wind - CoinDesk

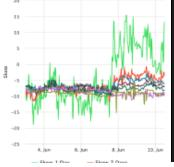
Bitcoin Bags \$2B Inflows, Ether Sees Highest Institutional Buying Since March - CoinDesk













## June 10, 2024

#### **About GSR**

GSR has over a decade of extensive experience in the crypto market, serving as a trusted liquidity provider and active, multi-stage investor. Our suite of services includes OTC Trading, Derivatives, and Market Making. GSR is actively involved in every major sector of the digital asset ecosystem, working with token issuers, institutional investors, miners, and leading trading venues.

For more information or if we can help with anything, please see gsr.io or contact us at gsr@gsr.io.

Follow GSR for more content: <u>Twitter</u> <u>Telegram</u> <u>LinkedIn</u>

#### **Authors**

Brian Rudick, Senior Strategist <u>Twitter</u> <u>Telegram</u>

#### **Required Disclosures**

This material is provided by GSR (the "Firm") solely for informational purposes, is intended only for sophisticated, institutional investors and does not constitute an offer or commitment, a solicitation of an offer or commitment, or any advice or recommendation, to enter into or conclude any transaction (whether on the terms shown or otherwise), or to provide investment services in any state or country where such an offer or solicitation or provision would be illegal. The Firm is not and does not act as an advisor or fiduciary in providing this material. GSR is not authorised or regulated in the UK by the Financial Conduct Authority. The protections provided by the UK regulatory system will not be available to you. Specifically, information provided herein is intended for institutional persons only and is not suitable for retail persons in the United Kingdom, and no solicitation or recommendation is being made to you in regards to any products or services.

This material is not a research report, and not subject to any of the independence and disclosure standards applicable to research reports prepared pursuant to FINRA or CFTC research rules. This material is not independent of the Firm's proprietary interests, which may conflict with the interests of any counterparty of the Firm. The Firm trades instruments discussed in this material for its own account, may trade contrary to the views expressed in this material, and may have positions in other related instruments.

Information contained herein is based on sources considered to be reliable, but is not guaranteed to be accurate or complete. Any opinions or estimates expressed herein reflect a judgment made by the author(s) as of the date of publication, and are subject to change without notice. Trading and investing in digital assets involves significant risks including price volatility and illiquidity and may not be suitable for all investors. The Firm is not liable whatsoever for any direct or consequential loss arising from the use of this material. Copyright of this material belongs to GSR. Neither this material nor any copy thereof may be taken, reproduced or redistributed, directly or indirectly, without prior written permission of GSR

#### **Notes & Sources**

All options data is based on Deribit and derivatives graphics are from Laevitas. Market returns are based on price returns for the following ETFs: VOO, QQQ, EWU, EWG, EWJ, and EWH. Onchain volumes are not considered and thus certain token volumes may be understated (e.g., stETH).

CoinGecko	Santiment	DefiLlama	CoinMarketCap	Laevitas
L2Beat	Google Finance	TradingView	Deribit	WorldCoinIndex
Cryptorank	Investing.com	NFT Price Floor	CryptoSlate	