

	Crypto Leaderboard												
Rank	Name	Ticker	Price	24h	7d	30d	24h Vol \$m	MC \$m	1-Year Chart				
1	Bitcoin	BTC	\$71,270	-1%	6%	17%	27,680	1,404,667					
2	Ethereum	ETH	\$3,789	-2%	1%	28%	12,249	456,936					
3	Tether	USDT	\$0.99	-1%	0%	0%	43,991	111,449	- $$ $$ $$ $$ $$ $$ $$ $$				
4	BNB	BNB	\$696	-1%	18%	20%	1,961	107,625					
5	Solana	SOL	\$170	-2%	4%	21%	2,135	78,840					
6	Lido stETH	STETH	\$3,794	-2%	2%	29%	61	35,938					
7	USD Coin	USDC	\$1.00	-1%	0%	0%	6,090	32,245	my m				
8	XRP Ledger	XRP	\$0.52	-1%	1%	2%	975	29,050	1				
9	Dogecoin	DOGE	\$0.16	-3%	1%	12%	765	23,176					
10	Toncoin	TON	\$7.36	1%	18%	30%	501	18,025					

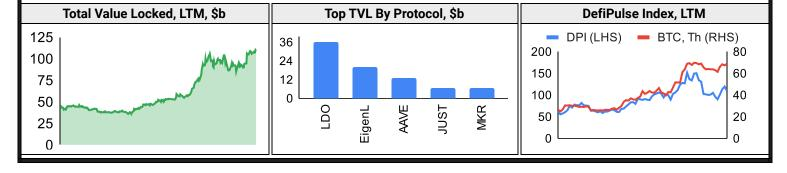
Top & Bottom Performers - Top 100 Tokens

24h		7 Days		30 Days		90 Days		365 Days	
JASMY	13%	STX	36%	JASMY	143%	TON	159%	BONK	8085%
W	10%	JASMY	30%	PEPE	78%	JASMY	89%	PEPE	1212%
ORDI	7%	KAS	28%	KAS	48%	GT	66%	KAS	1045%
INJ	5%	INJ	20%	UNI	44%	PEPE	62%	JASMY	972%
PEPE	-5%	AR	-8%	FET	-6%	FIL	-43%	MATIC	-8%
BONK	-6%	PEPE	-8%	TRX	-7%	OP	-46%	ATOM	-9%
ZBC	-7%	LDO	-12%	CRO	-7%	ARB	-48%	EOS	-11%
BRETT	-17%	BGB	-14%	QNT	-7%	DYDX	-49%	QNT	-19%

Category Performance

Category	7d	30d	90d	180d	365d	Ecosystem	7d	30d	90d	180d	365d
Lending	12%	28%	65%	108%	247%	BSC	8%	19%	10%	68%	126%
Meme	5%	26%	-21%	176%	282%	Avalanche	3%	16%	-20%	34%	109%
IoT/Data/Comp.	3%	13%	-28%	58%	152%	Polygon	4%	16%	-10%	42%	92%
DEX	3%	11%	-24%	5%	127%	Ethereum	-1%	14%	-29%	-1%	59%
Gaming/Entertai	2%	9%	-34%	7%	114%	Polkadot	3%	7%	-13%	43%	96%
Privacy	3%	7%	-17%	9%	26%	Solana	-1%	5%	-22%	23%	197%
Other DeFi	1%	7%	-21%	20%	80%	Cosmos	2%	1%	-27%	62%	223%
Currency	4%	6%	-10%	29%	100%	Tron	3%	-7%	-21%	21%	68%
Scaling	-4%	2%	-33%	39%	73%	70%			1-Year E	TC Domin	ance
Smart Contract	-3%	2%	-22%	32%	123%	50%					
CEXs	6%	1%	-5%	23%	61%	30%					

DeFi





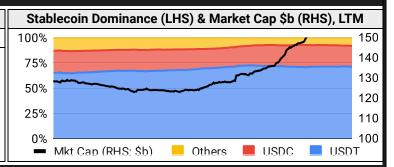
June 7, 2024

.7[1													
	Trading Volume												
	Aggrega	te Volum	es by Pr	roduct, \$b		Top Der	ivatives Excha	anges, \$1	m and I	ops	Top Spot I	Exchan	ges, \$m
Produc	t	1d	7d	30d	O/I	Exchange	1d Vol	0/I	Mkr	Tkr	Exchange	Score	1d Vol
Spot		33	230	1,100	n/a	Binance	45,458	23,609	2.0	4.0	Binance	9.9	16,134
Perpetu	uals	983	12,790	50,960	601	Bybit	15,475	14,848	2.0	5.5	Coinbase	8.2	1,866
Futures	3	0	2	10	1	OKX	17,557	7,967	2.0	5.0	OKX	7.8	2,120
Options	6	2	12	62	n/a	Bitget	13,763	12,022	2.0	6.0	Bybit	7.6	3,652
Daily S	pot Volu	me, Top 1	00 Tok	ens Last 20	0d, \$b	Top Volui	ne, 1d, \$m	Top Vo	lume, 🤊	620d Avg	Low Vol	ume, %	620d Avg
	Curren	nt •• 3N	Л Ago	- 6M Ago)	USDT	59,492	FLF	₹	264%	STRK		33%
400 300			.**.			BTC	27,877	BGE	3	212%	AKT		39%
200						ETH	13,211	STX	<	200%	ARB		42%
100		in a second			*****	FDUSD	7,407	INJ		199%	PEPE		44%
0 -						USDC	5,598	JASN	ЛΥ	190%	ETC		45%
	Traditional Finance												
		Globa	al Equity	Markets					SPX	vs. BTC,	LTM		
	US	US Grwth	UK	Germany	Japan	HK	80,000				, A		8,000
1D	0%	0%	0%	0%	0%	0%	60,000					~~~	6,000
7D	2%	3%	1%	2%	2%	1%	40,000	-		Mary Coppe			4,000
90D	5%	6%	9%	4%	-3%	4%	20,000	_ (SPX (RI	HS) —	BTC (LHS)		2,000
365D	27%	34%	16%	17%	15%	-11%	0 0						ᆜ 0
		10-Ye	ar Treas	sury Yields	l		Commodities & FX						
	US	Brazil	UK	Germany	Japan	HK		WTI	Gas	Go	ld USD/E	UR L	JSD/JPY
Last	4.41%	11.73%	4.29%	2.63%	0.96%	3.60%	Last	75.9	2.82	2 2,33	34 0.92		156.7
1d Chg	0.13	-0.05	0.11	0.09	-0.01	-0.06	1d % Chg	0.5%	0.1%	6 -2.4	0.4%		0.7%
						Vola	atility			<u> </u>			
		Annı	ualized	Volatility			Rolling 3M Annualized Volatility, LTM						
	ВТС	ETH	BNB	SOL	XRP	DOGE	80% ı	- S	SPX =	■ BTC	- ETH		_
30D	48%	77%	48%	75%	34%	73%						مسر	==
90D	58%	74%	69%	92%	70%	111%	40%	~~	F				
180D	56%	64%	64%	91%	61%	104%							
365D	48%	54%	53%	92%	93%	83%	0%						
						Corre	lations						
		Intra-Crvi	pto Corr	elations, L	TM			Roll	ling 3M	Correlat	tions, LTM		
	ВТС	ETH	BNB	SOL	XRP	DOGE	0.69 vs. US I		<u> </u>		· · · · · · · · · · · · · · · · · · ·		
втс		1 1		1		l	0.00	. 	Rhan		— B7	ГС —	ETH
ETH	0.79						0.29			h	A		A Property
BNB	0.55	0.53					-0.11			ليسا	The state of the s	v •	
							1.00 vs. BTC	;					
SOL	0.63	0.57	0.42				5	متستم		-			
XRP	0.43	0.47	0.31	0.44						The		*Araba	
DOGE	0.70	0.63	0.43	0.49	0.42		0.20	ETH 🗕	BNB	- SOL	- XRP	— DO	OGE



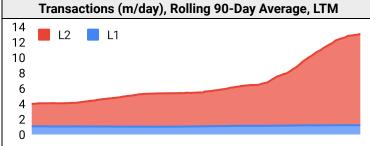
Stablecoins

Stablecoin Market Size and Volume, \$m Ticker Price 1d Vol 20d Avg Vol Market Cap USDT 1.00 59,492 64,737 112,314 USDC 1.00 5,598 6,184 32,588										
Ticker	Price	1d Vol	20d Avg Vol	Market Cap						
USDT	1.00	59,492	64,737	112,314						
USDC	1.00	5,598	6,184	32,588						
DAI	1.00	226	349	5,347						
USDe	1.00	136	114	3,105						
USDD	1.00	5	6	729						
FRAX	1.00	11	16	648						



Ethereum Mainnet & Layer 2s

Mainnet & Lay	er 2 Trai	nsactions	(m/day	and L2 TVL (\$m)
Network	1d	30d Avg	TVL	Tech Type
Base	2.9	2.1		Optimistic Rollup
Arbitrum One	2.1	2.1		Optimistic Rollup
Degen Chain	1.4	1.2		
Ethereum	1.2	1.1	-	mainnet
zkSync Era	0.5	0.7		ZK Rollup
Linea	0.6	0.7		ZK Rollup
Blast	0.9	0.6		Optimistic Rollup
Apex	1.1	0.5		Validium
OP Mainnet	0.5	0.5		Optimistic Rollup
Scroll	0.3	0.3		ZK Rollup



Laye	Layer 2 Token Performance & Market Cap (\$b)											
	MATIC	IMX	STX	MNT	ARB							
24h Return	-1%	-1%	+3.54%	-2%	-1%							
Market Cap	7.1	4.5	3.7	3.3	1.4							

NFTs and DAOs

NFT Co	llection	Stats (\$;	Volume,	MC in \$r	n)	DAO Treasury Amount (\$m) and Composition					
Collection	Floor	% Listed	3M Ret.	3M Vol	Market Cap	DAO	Treasury	Stables	BTC/ETH	Own Tokens	Other
CryptoPunks	114.7k	12%	-43%	93	1,100	Uniswap	4,220	0%	0%	100%	0%
Bored Ape Yacht C	45.1k	3%	-31%	259	451	Mantle	4,024	2%	22%	75%	1%
Pudgy Penguins	39.4k	3%	-23%	168	351	Arbitrum	3,742	0%	1%	99%	0%
Autoglyphs	535.5k	2%	-39%	1	274	Optimism	1,937	0%	0%	100%	0%
NodeMonkes	17.9k	15%	-56%	84	179	ENS	1,791	0%	0%	91%	9%
Milady Maker	17.5k	5%	0%	86	176	Ethereum	1,179	0%	100%	0%	0%
Chromie Squiggle	16k	2%	-36%	6	161	Golem	1,050	0%	94%	6%	0%
Azuki	15k	2%	-3%	88	151	Gnosis	650	5%	27%	50%	17%
Mutant Ape Yacht	7.7k	4%	-23%	143	151	Merit Circle	516	5%	2%	89%	4%
The Captainz	14.2k	1%	-25%	43	143	YGG	479	2%	1%	96%	1%

Crypto News

Bitcoin gains alongside equities as markets respond to ECB rate cut, US jobless claims - The Block

Semler Scientific acquires 247 bitcoins, announces \$150 million raise to buy more - The Block

Bitdeer introduces energy-efficient Bitcoin mining chip - Cointelegraph

Major crypto exchange Bybit opens up to Chinese users based overseas - South China Morning Post

Saudi Arabia Joins BIS' CBDC Project mBridge as a Full Participant - CoinDesk

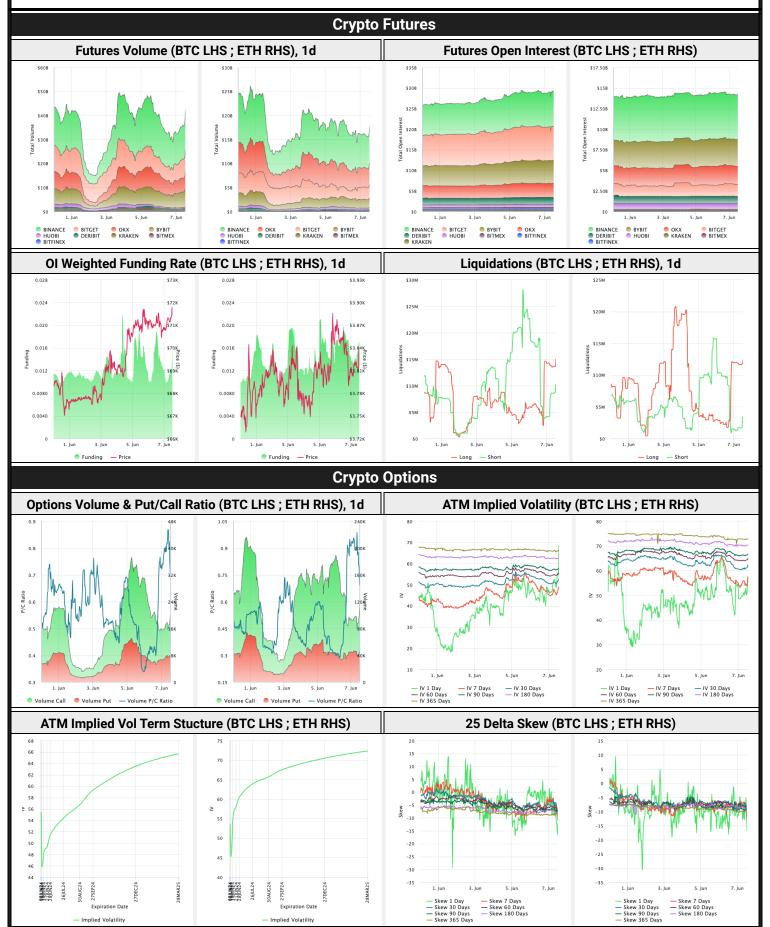
Hulk Hogan's X Posts Vanish After HULK Meme Token's Sharp Rise and Fall - News Bytes Bitcoin News - Bitcoin.com News

Telegram launches in-app currency 'Stars' for digital purchases - Cointelegraph

Robinhood's Bitstamp Deal is Strategic and Brings Added Institutional Exposure: Bernstein - CoinDesk

RoaringKitty a GameStop Billionaire by Friday? Crypto Traders Are Placing 50% Odds - CoinDesk







About GSR

GSR has over a decade of extensive experience in the crypto market, serving as a trusted liquidity provider and active, multi-stage investor. Our suite of services includes OTC Trading, Derivatives, and Market Making. GSR is actively involved in every major sector of the digital asset ecosystem, working with token issuers, institutional investors, miners, and leading trading venues.

For more information or if we can help with anything, please see gsr.io or contact us at gsr@gsr.io.

Follow GSR for more content: <u>Twitter</u> <u>Telegram</u> <u>LinkedIn</u>

Authors

Brian Rudick, Senior Strategist <u>Twitter</u> <u>Telegram</u>

Required Disclosures

This material is provided by GSR (the "Firm") solely for informational purposes, is intended only for sophisticated, institutional investors and does not constitute an offer or commitment, a solicitation of an offer or commitment, or any advice or recommendation, to enter into or conclude any transaction (whether on the terms shown or otherwise), or to provide investment services in any state or country where such an offer or solicitation or provision would be illegal. The Firm is not and does not act as an advisor or fiduciary in providing this material. GSR is not authorised or regulated in the UK by the Financial Conduct Authority. The protections provided by the UK regulatory system will not be available to you. Specifically, information provided herein is intended for institutional persons only and is not suitable for retail persons in the United Kingdom, and no solicitation or recommendation is being made to you in regards to any products or services.

This material is not a research report, and not subject to any of the independence and disclosure standards applicable to research reports prepared pursuant to FINRA or CFTC research rules. This material is not independent of the Firm's proprietary interests, which may conflict with the interests of any counterparty of the Firm. The Firm trades instruments discussed in this material for its own account, may trade contrary to the views expressed in this material, and may have positions in other related instruments.

Information contained herein is based on sources considered to be reliable, but is not guaranteed to be accurate or complete. Any opinions or estimates expressed herein reflect a judgment made by the author(s) as of the date of publication, and are subject to change without notice. Trading and investing in digital assets involves significant risks including price volatility and illiquidity and may not be suitable for all investors. The Firm is not liable whatsoever for any direct or consequential loss arising from the use of this material. Copyright of this material belongs to GSR. Neither this material nor any copy thereof may be taken, reproduced or redistributed, directly or indirectly, without prior written permission of GSR

Notes & Sources

All options data is based on Deribit and derivatives graphics are from Laevitas. Market returns are based on price returns for the following ETFs: VOO, QQQ, EWU, EWG, EWJ, and EWH. Onchain volumes are not considered and thus certain token volumes may be understated (e.g., stETH).

CoinGecko Santiment DefiLlama CoinMarketCap Laevitas

L2Beat Google Finance TradingView Deribit WorldCoinIndex

Cryptorank Investing.com NFT Price Floor CryptoSlate