

	Crypto Leaderboard												
Rank	Name	Ticker	Price	24h	7d	30d	24h Vol \$m	MC \$m	1-Year Chart				
1	Bitcoin	BTC	\$60,385	3%	-2%	5%	45,104	1,191,851					
2	Ethereum	ETH	\$2,601	4%	-13%	-16%	21,315	313,578					
3	Tether	USDT	\$1.00	-1%	0%	0%	49,791	115,142	M				
4	BNB	BNB	\$505	2%	-7%	-4%	961	73,768					
5	Solana	SOL	\$155	-3%	1%	9%	4,827	72,074					
6	USD Coin	USDC	\$1.00	-1%	0%	0%	9,019	34,283	mm				
7	XRP Ledger	XRP	\$0.58	-6%	3%	32%	2,560	32,387	~~~~~				
8	Lido stETH	STETH	\$2,596	5%	-12%	-15%	108	25,550					
9	Toncoin	TON	\$6.55	4%	6%	-9%	1,000	16,549					
10	Dogecoin	DOGE	\$0.10	1%	-7%	-4%	751	15,005					

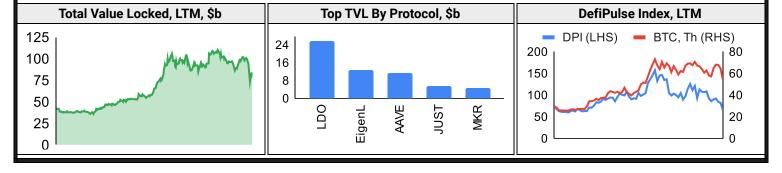
## **Top & Bottom Performers - Top 100 Tokens**

24h		7 Day	'S	30	Days	90 D	ays	365 Days	
SUI	23%	SUI	34%	HNT	95%	BRETT	184%	BONK	5955%
TIA	19%	HNT	31%	XRP	32%	ENS	39%	ОМ	4318%
CRO	17%	CRO	15%	SUI	16%	OM	37%	PEPE	593%
HNT	14%	TAO	12%	XLM	14%	KAS	36%	SOL	529%
SOL	-3%	MKR	-15%	FTM	-28%	IMX	-48%	MATIC	-38%
ОМ	-4%	OM	-16%	ENS	-29%	GRT	-50%	ATOM	-40%
JUP	-4%	FET	-20%	FET	-29%	FTM	-53%	LDO	-41%
XRP	-6%	LDO	-24%	LDO	-35%	FET	-61%	ARB	-53%

## **Category Performance**

					go.,						
Category	7d	30d	90d	180d	365d	Ecosystem	7d	30d	90d	180d	365d
Currency	-1%	6%	-16%	-7%	16%	Tron	-1%	-8%	-16%	4%	49%
Privacy	-1%	2%	-16%	-3%	-13%	Cosmos	-4%	-11%	-39%	-20%	76%
CEXs	-1%	-1%	-20%	0%	30%	Solana	-5%	-11%	-35%	-20%	91%
IoT/Data/Comp.	-5%	-3%	-32%	-19%	62%	Polygon	-10%	-13%	-37%	-28%	9%
Smart Contract	-6%	-4%	-32%	-22%	48%	BSC	-5%	-13%	-33%	-18%	44%
Lending	-9%	-11%	-21%	0%	49%	Polkadot	-6%	-14%	-42%	-27%	6%
Meme	-6%	-11%	-30%	73%	105%	Avalanche	-11%	-15%	-28%	-25%	14%
DEX	-7%	-13%	-33%	-30%	50%	Ethereum	-14%	-16%	-27%	-36%	-15%
Gaming/Entertai	-9%	-14%	-43%	-40%	5%	70%			1-Year E	3TC Domin	ance
Other DeFi	-8%	-16%	-32%	-25%	17%	50%					
Scaling	-10%	-19%	-49%	-50%	-5%	30%					

## DeFi





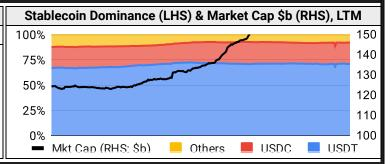
# August 9, 2024

						Trading	<b>Volume</b>							
	Aggrega	te Volum	es by Pr	oduct, \$b		Top Der	ivatives Excha	anges, \$r	n and b	ps	Тор	Spot E	Exchan	ges, \$m
Produc	t	1d	7d	30d	O/I	Exchange	1d Vol	0/I	Mkr	Tkr	Excl	hange	Score	1d Vol
Spot		43	391.39	1040	n/a	Binance	64,442	14,590	2.0	4.0	Bina	nce	9.9	17,262
Perpetu	ıals	180	1,480	4,080	2,470	Bybit	26,256	9,021	2.0	5.5	Coin	nbase	8.2	3,217
Futures	<b>S</b>	1	6	19	1	OKX	27,989	4,875	2.0	5.0	окх		7.8	2,845
Options 3 22 62 n/a					n/a	Bitget	22,868	5,010	2.0	6.0	Bybi	it	7.6	5,329
Daily S	pot Volu	me, Top 1	00 Toke	ens Last 2	0d, \$b	Top Volu	me, 1d, \$m	Top Vol	ume, %	20d Av	g	ow Vol	ume, %	20d Avg
	<ul><li>Curren</li></ul>	t == 3N	√l Ago 🏻 •	- 6M <sub>A</sub> go	)	USDT	67,702	CRC	)	549%		LEO		14%
400 300				/\		BTC	41,632	SUI		262%		GT		18%
200	<b>~</b> ~					ETH	22,167	TON		211%		FRAX		33%
100		William Co.			West	USDC	7,755	HNT		191%		RSETH	1	45%
0 -						FDUSD	6,363	OM		173%		XTZ		53%
						Tradition	al Finance							
		Globa	al Equity	Markets					SPX	/s. BTC	, LTM			
	US	<b>US Grwth</b>	UK	Germany	Japan	HK	80,000				ALAA	. A		8,000
1D	2%	3%	1%	2%	2%	2%	60,000					Yvv/	~~~~	6,000
7D	-2%	-3%	-1%	-1%	-3%	2%	40,000		the proof					4,000
90D	2%	2%	-1%	-4%	-3%	-9%	20,000	<b>–</b> §	SPX (RF	IS) 🛑	ВТС	(LHS)		2,000
365D	21%	23%	12%	9%	9%	-13%	0 —							_ 0
		10-Ye	ar Treas	ury Yields	3		Commodities & FX							
	US	Brazil	UK	Germany	Japan	HK		WTI	Gas	Go	old	USD/E	UR U	SD/JPY
Last	3.93%	11.79%	3.96%	2.22%	0.85%	2.98%	Last	76.4	2.13	2,4	170	0.91		146.4
1d Chg	-0.06	-0.05	-0.02	-0.05	-0.01	-0.06	1d % Chg	0.3%	0.1%	0.3	3%	-0.1%	ó	-0.6%
						Vol	atility							
		Ann	ualized \	<b>Volatility</b>				Rolling 3	3M Ann	ualized	Vola	tility, L1	ГМ	
	втс	ETH	BNB	SOL	XRP	DOGE	80%	<b>-</b> S	PX 🗕	BTC	<u> </u>	ETH	_	
30D	70%	87%	65%	100%	109%	90%					- 1		*\_	لسما
90D	54%	73%	59%	88%	73%	81%	40%		***************************************				·	Yanna Yanna
180D	59%	70%	67%	90%	74%	110%								
365D	51%	59%	56%	94%	63%	87%	0%							
						Corre	lations							
		Intra-Crv	pto Corr	elations, I	ТМ			Roll	ing 3M	Correla	tions	, LTM		
	ВТС	ETH	BNB	SOL	XRP	DOGE	0.69   vs. US I					•		
втс		1		1		I	0.20	-av				BT	-C -	ETH
ETH	0.81						0.29	WHILL WITH	Th	A	Car	4		
		0.60					-0.11	<u></u>	2		<b>4</b> • <b>4</b>	•		
BNB	0.61	0.60					1.00 vs. BT0							
SOL	0.68	0.60	0.48		I		مميح	-			16/2			
XRP	0.57	0.53	0.40	0.47			,	an d	A Park		74	-		4
DOGE	0.75	0.66	0.49	0.56	0.56		0.20	ETH -	BNB	- sol		XRP	<b>—</b> DC	)GE



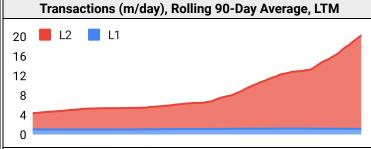
### **Stablecoins**

Stabl	ecoin Ma	arket Siz	e and Volume	e, \$m
Ticker	Price	1d Vol	20d Avg Vol	Market Cap
USDT	1.00	67,702	66,529	115,444
USDC	1.00	7,755	7,668	34,381
DAI	1.00	140	164	5,348
USDe	1.00	44	108	3,174
USDD	1.00	8	7	742
PYUSD	1.00	32	19	696



### **Ethereum Mainnet & Layer 2s**

Mainnet & Lay	er 2 Trar	nsactions	(m/day	and L2 TVL (\$m)
Network	1d	30d Avg	TVL	Tech Type
Xai	11.2	9.9		
Base	3.6	3.6		Optimistic Rollup
Proof of Play	2.2	2.1		
Arbitrum One	2.0	2.0		Optimistic Rollup
Taiko	1.4	1.3		Optimistic Rollup
Ethereum	1.1	1.1	-	mainnet
Linea	0.5	0.9		ZK Rollup
Blast	0.9	0.7		Optimistic Rollup
Immutable X	0.8	0.7		Validium
Mantle	0.7	0.5		Optimium



Laye	Layer 2 Token Performance & Market Cap (\$b)										
	MATIC	IMX	STX	MNT	ARB						
24h Return	+3.56%	+3.60%	+4.80%	+3.67%	+6.46%						
Market Cap	4.2	2.4	2.2	2.0	699.4						

### **NFTs and DAOs**

NFT Co	llection	Stats (\$;	Volume,	MC in \$r	n)	DA	O Treasury	/ Amount	(\$m) and (	Composition	
Collection	Floor	% Listed	3M Ret.	3M Vol	Market Cap	DAO	Treasury	Stables	BTC/ETH	Own Tokens	Other
CryptoPunks	57,872	12%	-41%	58,341	579	Mantle	2,524	2%	23%	73%	1%
Bored Ape Yacht C	25,069	3%	-30%	89,405	251	Uniswap	2,432	0%	0%	100%	0%
Pudgy Penguins	21,716	3%	-27%	83,515	193	Arbitrum	1,756	0%	2%	98%	0%
Autoglyphs	300,303	1%	-32%	0	154	ENS	1,426	0%	0%	92%	8%
Milady Maker	10,366	5%	-8%	67,684	104	Optimism	1,076	0%	0%	100%	0%
Azuki	10,186	2%	-20%	49,969	102	Ethereum	824	0%	100%	0%	0%
Chromie Squiggle l	8,487	2%	-39%	2,002	85	Golem	402	0%	90%	10%	0%
Mutant Ape Yacht	4,218	3%	-37%	55,800	82	Gnosis	365	6%	28%	42%	24%
Mad Lads	8,245	4%	-3%	21,023	82	Maker	302	18%	0%	82%	0%
NodeMonkes	7,549	16%	-56%	37,738	76	Merit Circle	267	8%	3%	88%	1%

### **Crypto News**

US policy group proposes Bitcoin tax-free zone for digital economy growth - Cointelegraph

Judge Fines Ripple \$125M, Bans Future Securities Law Violations in Long-Running SEC Case - Yahoo Finance

Morgan Stanley is unleashing 15,000 wealth advisors to sell Bitcoin ETFs - TheStreet

Reviewing ORE V2, a proof-of-work currency on Solana - Blockworks

Federal Reserve found 'significant deficiencies' in AML, Bank Secrecy compliance at Customers Bank - Blockworks

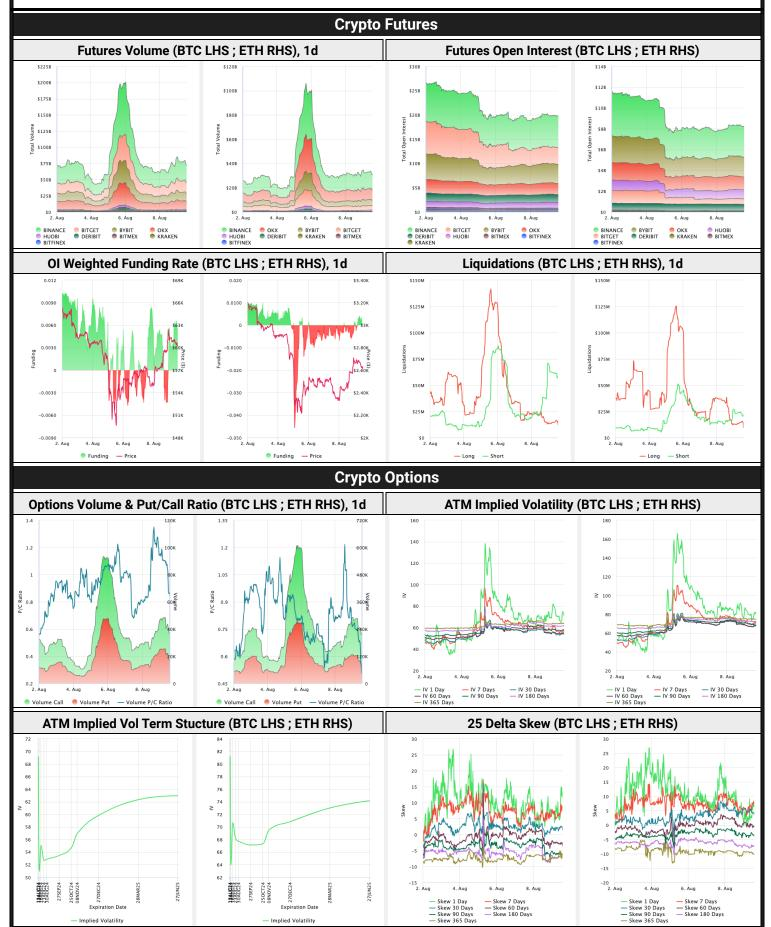
Mango Markets crypto trader seeks acquittal or new trial - Blockworks

FTX, Alameda to pay \$12.7B in CFTC settlement per court - Blockworks

Gox Watch: Payouts quiet after sending out \$5.8B before bitcoin crash - Blockworks

Bitcoin's 12% Price Rally on Thursday Was the Biggest Since February 2022 - CoinDesk







#### **About GSR**

GSR has over a decade of extensive experience in the crypto market, serving as a trusted liquidity provider and active, multi-stage investor. Our suite of services includes OTC Trading, Derivatives, and Market Making. GSR is actively involved in every major sector of the digital asset ecosystem, working with token issuers, institutional investors, miners, and leading trading venues.

For more information or if we can help with anything, please see gsr.io or contact us at gsr@gsr.io.

Follow GSR for more content: <u>Twitter Telegram LinkedIn</u>

#### **Authors**

Brian Rudick, Senior Strategist <u>Twitter</u> <u>Telegram</u>

### **Required Disclosures**

This material is provided by GSR (the "Firm") solely for informational purposes, is intended only for sophisticated, institutional investors and does not constitute an offer or commitment, a solicitation of an offer or commitment, or any advice or recommendation, to enter into or conclude any transaction (whether on the terms shown or otherwise), or to provide investment services in any state or country where such an offer or solicitation or provision would be illegal. The Firm is not and does not act as an advisor or fiduciary in providing this material. GSR is not authorised or regulated in the UK by the Financial Conduct Authority. The protections provided by the UK regulatory system will not be available to you. Specifically, information provided herein is intended for institutional persons only and is not suitable for retail persons in the United Kingdom, and no solicitation or recommendation is being made to you in regards to any products or services.

This material is not a research report, and not subject to any of the independence and disclosure standards applicable to research reports prepared pursuant to FINRA or CFTC research rules. This material is not independent of the Firm's proprietary interests, which may conflict with the interests of any counterparty of the Firm. The Firm trades instruments discussed in this material for its own account, may trade contrary to the views expressed in this material, and may have positions in other related instruments.

Information contained herein is based on sources considered to be reliable, but is not guaranteed to be accurate or complete. Any opinions or estimates expressed herein reflect a judgment made by the author(s) as of the date of publication, and are subject to change without notice. Trading and investing in digital assets involves significant risks including price volatility and illiquidity and may not be suitable for all investors. The Firm is not liable whatsoever for any direct or consequential loss arising from the use of this material. Copyright of this material belongs to GSR. Neither this material nor any copy thereof may be taken, reproduced or redistributed, directly or indirectly, without prior written permission of GSR

### **Notes & Sources**

All options data is based on Deribit and derivatives graphics are from Laevitas. Market returns are based on price returns for the following ETFs: VOO, QQQ, EWU, EWG, EWJ, and EWH. Onchain volumes are not considered and thus certain token volumes may be understated (e.g., stETH).

CoinGecko Santiment DefiLlama CoinMarketCap Laevitas

L2Beat Google Finance TradingView Deribit WorldCoinIndex

Cryptorank Investing.com NFT Price Floor CryptoSlate